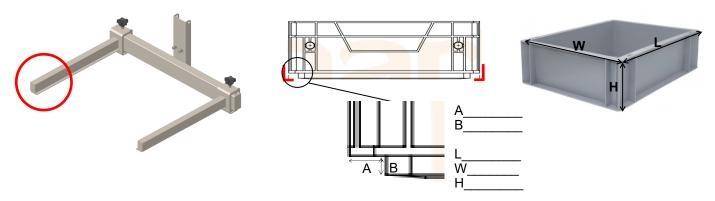
CRATE HANDLING - FORKS TYPES

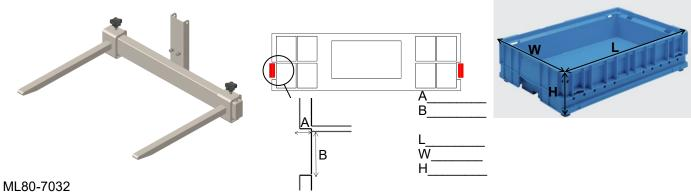
PRODUCTS SHOWN ARE FIXED VERSIONS. FOR TIPPING ADD A ROTATOR: SEE SECTION ML80-7600

ML80-7030

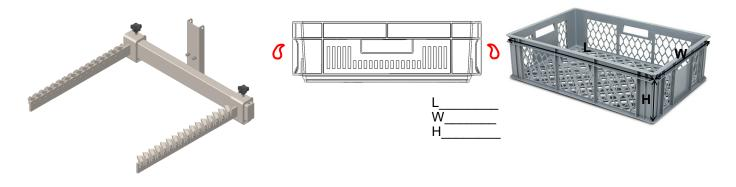
For Euro Crates - a lip on the forks goes under the edge of the crate



ML80-7031 Forks that slide into the recess on the sides of the crate



Forks with floating fingers: the forks are lowered down onto the crate and the fingers fall into spaces on the sides of the crate. To release, go down a few mm and pull the forks backwards - the round shape of the fingers float over



ML80-7033 Forks shape as U channels which hold the crate by the lip on the side

